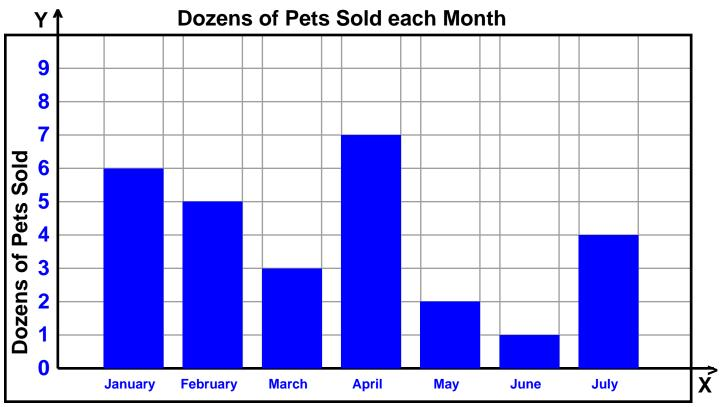
Name :	 Score :	
Teacher :	 Date :	

## **Reading Bar Graphs**

Answer the following questions based off the bar graph.



## Month

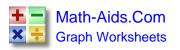
How many pets were sold in February and January combined?

How many more pets were sold in April than in June?

How many pets were sold in May, April, and March?

In August, twice the number of pets were sold than in July. How many pets were sold in August?

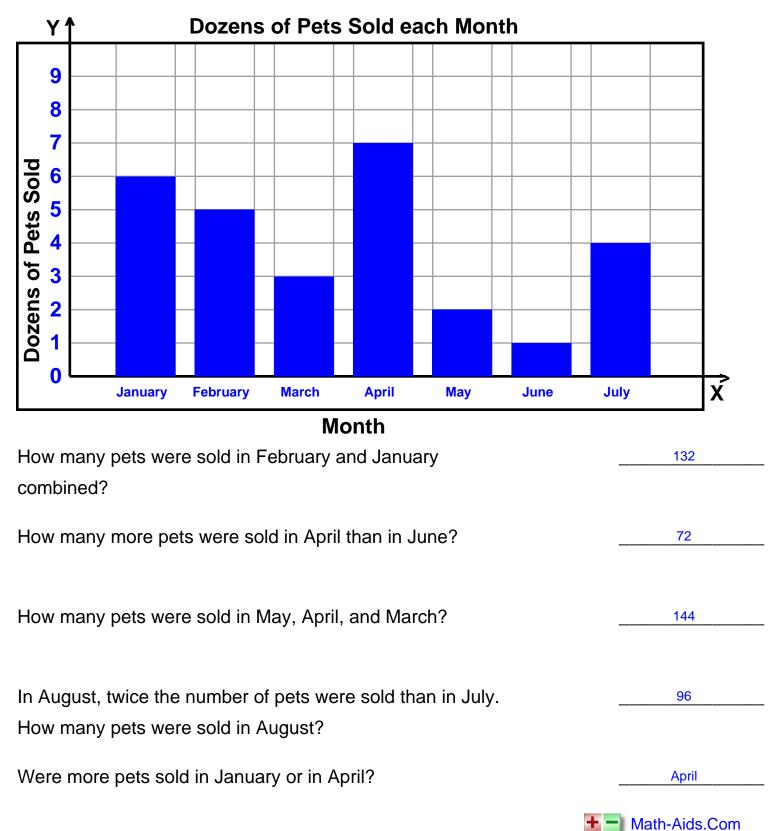
Were more pets sold in January or in April?



Name :	 Score :	
Teacher :	 Date :	

## **Reading Bar Graphs**

Answer the following questions based off the bar graph.



**Graph Worksheets**